

Firemen's Annuity & Benefit Fund of Chicago MWDBE Utilization Summary - FY2019

FABF Representatives:

Daniel Fortuna, Fund President, FABF Steve Swanson, Executive Director, FABF Lorna Scott, Chief Investment Officer, FABF Ron Peyton, Executive Chariman, Callan LLC Brady O'Connell, Senior Vice President, Callan LLC **Total Fund Assets:**

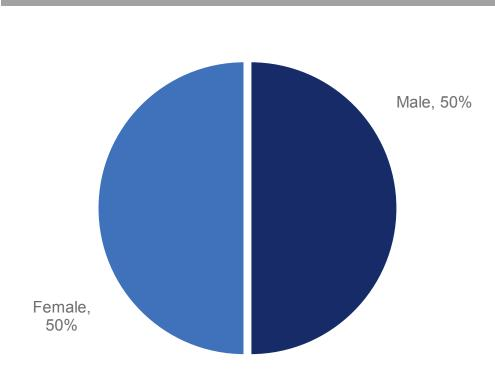
Funded Ratio: 18.4%

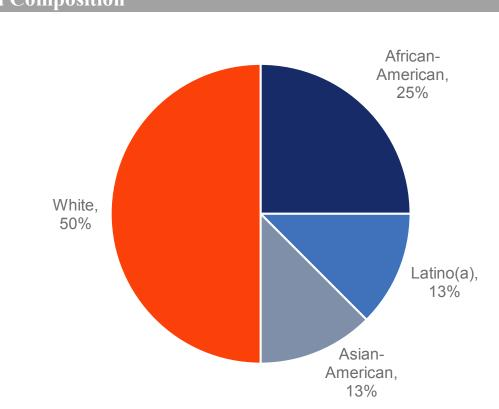
12/31/19 \$884 million 09/30/20 \$863 million

Fund Participants: Unfunded Liability: \$5.1 billion

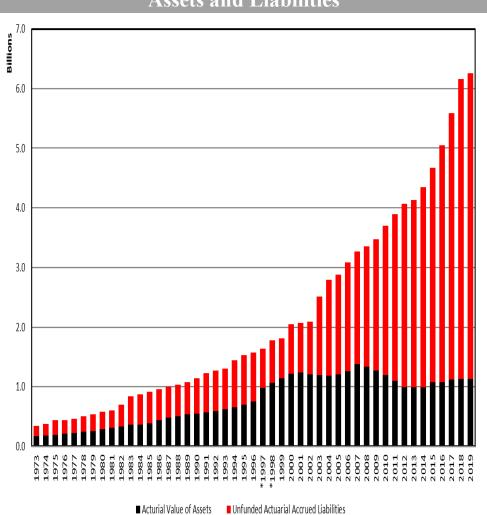
Active Participants: 4,630 Retirees & Survivors: 5,128

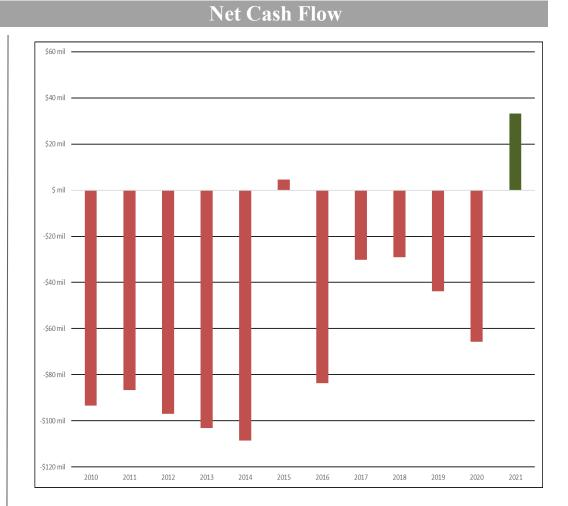
FABF Board Composition





Assets and Liabilities





Emerging/Diverse Investment Managers

MV

Actual

0.0%

Goal

0%-4%

EMERGING MWDBE	\$	55.3	6.3%	7%-10%
EQUITY	\$	55.3	6.3%	
Globeflex	\$	55.3	6.3%	
FIXED INCOME	\$	-	0.0%	
REAL ASSETS	\$	-	0.0%	
MWDBE	\$	165.2	18.7%	12%-24%
MINORITY	\$	76.1	8.6%	8%-12%
Earnest-Core	\$	43.5	4.9%	
Earnest-Core Earnest-Short	\$ \$	43.5 13.7	4.9% 1.6%	
Earnest-Short	\$	13.7	1.6%	4%-8%
Earnest-Short Garcia Hamilton	\$	13.7 18.9	1.6% 2.1%	4%-8%

DISABLED PERSONS

MWDBE Brokerage

	Actual	Goal
EQUITY BROKERAGE	36.3%	22%
MINORITY	9.8%	
WOMEN	23.0%	
OTHER	3.5%	
	Actual	Goal
FIXED INCOME (PAR)	Actual 34.2%	Goal 12%
FIXED INCOME (PAR) MINORITY		
	34.2%	
MINORITY	34.2% 25.9%	